# Senior Design Day 2016 April 29, 2016 Discovery Park

# Mechanical and Energy Engineering

9 AM- 12 PM presentations on first level

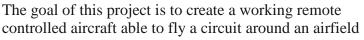
Presentations beginning at 1 PM in rooms B157, B158, and B185

> COLLEGE OF ENGINEERING UNT

#### Team Name: SAE AERO Sponsor: UNT MEEN/SAE Program/Department: MEEN

#### **Team Members:**

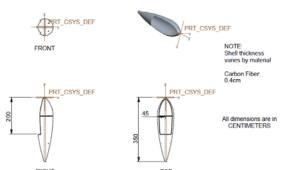
Jose Carrillo Cameron Cummins Gustavo Macias Hector Martinez Ampelio Mendez



while carry as much cargo as possible. This project follows the rules set down by the SAE AERO competition. This project has involved the use of many types of materials and construction methods. The team has built specific tool such as hot-wire cutters to assist in construction and has also utilized 3D printing and woodworking.

**Team Name:** Shell Eco-Marathon 2016 Team **Sponsor:** UNT SAMPE, Acorn Glass Company **Program/Department:** MEEN

UNT Shell Eco-Marathon Team December 23, 2015 Current Shell Design and Dimensions



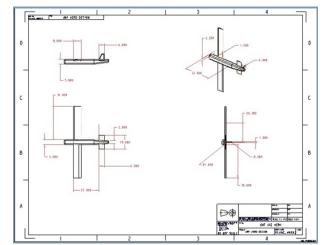
**Team Members:** Matthew Carroll Theodore Scheurman Kristopher Carmona Rupesh Budhathoki Steve Burns Devin Skelton

Our team is building a highly fuel-efficient, gas-powered prototype vehicle to enter the Shell Eco-Marathon competition in Detroit during April 22-24. The core components of the vehicle are the frame and the outer body, or shell. The frame will consist of hollow aluminum tubes, and the shell will consist of carbon fiber

with a Lexan windshield. The vehicle will have an aerodynamic teardrop shape, with the large end toward the front of the vehicle. This shape, coupled with dimensional requirements set by the competition, make it so that the driver will be almost laying down on his or her back, head above the knees just enough to ensure visibility. The engine will be behind the driver and separated from the cabin by a bulkhead. The wheels will be bicycle wheels to save on weight.


Team Name: SAE Formula Engine Sponsor: Go Engineer, Peterbilt, SGA, ETEC, NGK, DeatschWerks, SolidWorks, SAE Program/Department: MEEN

**Team Members:** Justin Vincik Clayton Jalili Christopher Whitehead Pawit Jullawatilert



The SAE Formula Engine Team is a part of the UNT Mean Green Racing Formula SAE organization. We are responsible for redesigning a new intake, exhaust, and fuel tank for the 2016 Formula SAE car within the constraints of the competition rules. The scope of the SAE Formula Engine team is to improve performance by shifting the torque curve peak to 7000 rpm. This power range is more suitable on a small, technical track. At the same time, the components are designed to be light-weighted and easily manufactured.

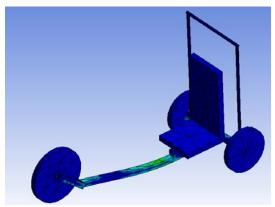
For the intake design, vast improvements have



been made to the intake manifold by adding bell mouths and using flow simulation. By changing the intake's mounting orientation, the center of gravity for the car has been lowered. The final version of the intake will be printed by our *Go Engineer* sponsor using ULTEM 1010 resin. The exhaust runners have also been rerouted for weight reduction and easier access to the oil filter. Additionally, the fuel tank has been redesigned to prevent fuel starvation.

The new designs will be implemented onto the 2016 racecar and tested at the 2016 SAE Formula Student Competition in Lincoln, Nebraska on June 15-18, 2016.

**Team Name:** ASME HPVC Team 3 **Sponsor:** ASME **Program/Department:** Mechanical and Energy Engineering



**Team Members:** Ryan Burch Armstrong Ekpete Thomas Rather III Martin Steenbock

The goal of the project was to develop a simple, safe and cost effective human powered vehicle that served a practical and functional purpose for the transportation of people and goods. With the construction of the human-powered vehicle being designed for reliability rather than speed, the prototype implemented the idea of

less moving parts to minimize the inevitability of part replacement. Eliminating the equipment based solely on speed allows the vehicle to function in a practical manner for operators of multiple age groups. The prototype specifications of HPVC Team 3 allow the vehicle to carry a maximum load of 250 lbs. The design has an adjustable frame that can fit operators with various reach, height and length. The target specifications for HPVC team 3 were as follows: speed – 25 mph, weight – less than 60 lbs., length – 70 in., and height – 49 in.

**Team Name:** IAM3D Challenge Team **Program/Department:** Mechanical and Energy Engineering

**Team Members:** Christian Gilbreth Jake Popkin Tristan Sartor Our goal was to design, build and test a prototype of a polymer extruder machine that will prepare scraps of plastic to be used in 3D printing. There was an emphasis on keeping costs low, enabling hobbyist users to re-use their own discarded 3D print projects. This would save users money and benefit the environment by increasing the amount of plastic recycled.

The design begins when a user loads plastic pellets into the hopper. These pellets then drop into a steel tube where they are melted to a controlled temperature that varies depending on the type of material used. Seven heaters work



in unison, with a thermocouple measuring the temperature. A solid-state relay is attached to the thermocouple, giving users the ability to set a desired temperature. The melted plastic will then be pushed through a nozzle by a rotating screw, which is attached to a motor. This is the extrusion process, which will shape the material into a long filament that can be spooled.

**Team Name**: EZ-Breaker **Sponsor**: Stout International LLC **Program/Department**: MEEN

#### **Team Members**:

Jose Pineda Nicholas Huggins Jacob Essy John Mora Israel Gonzalez Victor Muro Gayland Waindim 3

The EZ-Breaker team's goal is to redesign a working machine to the specifications of the Stout International LLC. Our goal is to improve the EZ-Breaker machine by redesigning the machine with the wanted improvements. The team will provide completed CAD drawings and build a new redesigned EZ-breaker machine using the new CAD drawing.

#### **Objectives**

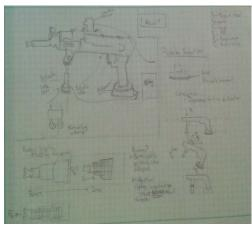
- Stainless-steel hinge on hammer cabinet.
- Add grease fittings along the hammer track to improve the greasing system.
- Create hose system near bottom for easy access and reduce clog difficulties.
- Gusset on wheel assembly.
- Create a 3" cut out on hydraulic tank for easy cleaning and draining of the hydraulic tank.
- Electromagnetic proximity sensor to make user aware of problems machine may have
- Install indicator LED's for troubleshooting.
- Include fuses to protect sensors.
- Access door on control arm for easy access to electrical components, hydraulic hoses and levers Vulcanized rubber to absorb 1100 lbf exerted on the machine from the hammer drop.
- Safety Lights and warning stickers for safe operation in the work environment.
- Include other improvements where necessary.



Team Name: Human Powered Vehicle Team #1 Sponsor: ASME Program/Department: Mechanical and Energy Engineering

**Team Members:** Nicholas Croker Anthony Taylor Andrew Wright Quintin Zipper Jacob Bagwell

We are team #1 for the UNT chapter of ASME designing a Human Powered Vehicle to compete in the ASME HPV competition. The scope of the project includes designing an original human powered vehicle meeting structural, safety, cost, and weight regulations outlined by ASME. Our design will be based off of a recumbent trike made from 4130 alloy steel that will be as simple and easy to maintain as possible using an original designed frame and steering system that incorporates traditional bike parts. Our main engineering goals will be to meet specific crash safety and load bearing requirements using a roll bar integrated into the frame while still being light weight. Our engineering goals for form and functionality will be to design a steering and power transfer system that is efficient and simple to use while still being comfortable to ride.



**Team Name:** RASC-AL AADS Sub Group **Program/Department:** MEEN

**Team Members:** Philip Branz Drew Fisher Amber Medina Shane Summers

The Automated Asteroid Defense System (AADS) is intended to defend a space station from asteroids that are on a collision course. The AADS changes the asteroid's trajectory so it will not collide with the station.

Due to monetary and time constraints, the team will build a miniaturized AADS and test its capabilities by hitting moving targets on a windmill system.

Team Name: Texas Green Team... Program/Department: Mechanical & Energy Engineering

**Team Members:** Adam Miller Katie Welch Alyssa Sylvester Anissa Kappayil Skylar Andre

The Texas Green Team (TGT) is participating in the Department of Energy's Race to Zero Challenge to design a "Zero Energy Ready Home" (ZERH). The ZERH program is focused on creating a home that is hyperefficient and, with the addition of solar panels, will become net-zero or positive. The TGT will incorporate new technologies and training techniques to assist Habitat for Humanity Denton in advancing homebuilding for the North Texas community.

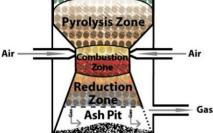
#### **Team Name:** Biomass Gasifier **Program/Department:** Mechanical and Energy Engineering

#### **Team Members:**

Brodie Coleson Justin Cox Madden Mengwasser Kevin Niamkey Kelsey Sanders Liu Qi

Our team has the goal of creating a gasification chamber that will burn several different types of biomass to produce the most efficient form of syngas. In order to show that the syngas created by the gasifier was effective, a small scale paper recycling system will be built. The goal is to have the syngas power a water pump that will run water to the paper Drying Zone Pyrolysis Zone

Downdraft Gasifier



recycling system. Tests will be run to see which syngas created from the types of biomass is cleaner and creates more power so we can see how to make the gasifier the most efficient. Our group would like to create a machine that will utilize renewable resources and create cheaper, more abundant energy.

**Team Name:** Spinal Fixation System **Sponsor:** Orthofix **Program/Department:** Mechanical and Energy Engineering



**Team Members:** Firas Asfoor Alex Carmen

Jamie Carson Jalyn Nickerson

The goal of the project is to design a system that holds a rod in place on a patient's spine as a solution for medical disorders such as scoliosis and degenerative disk disease. With help from our sponsor, Orthofix, and advisor, Ruth Pierson, a design is created and tested to the ASTM standard

#### (1717 & 1798).

#### **Team Name:** Paragon HPV **Program/Department:** MEEN

**Team Members:** Eric DeLaPaz Thomas Payton Caleb Flucker Christopher Weatherspoon



To design and construct a fully functional, plausible, innovative human powered recumbent tricycle, to compete in the American Society of Mechanical Engineers Human Powered Vehicle Competition utilizing previous designs and successful vehicles to create an original mechanically sound vehicle. **Objectives** 

- Create a vehicle that is solely powered by a human operator
- Have space in or on the vehicle to carry a package
- Build a safe and cost efficient vehicle
- Offer a solution to increase power from typical HPV design
- Accommodate a rider of height 5'5" to 6'1"
- A roll-bar protection system
- Include an enclosed body

There are two separate drivetrains one for the rear axle and an independent drivetrain for the front wheel. The center hub of the rear axle drives the two rear wheels which are powered the rider's legs. The rider's arms, power and steer the HPV front wheel.

**Team Name:** Automated Aquaponics System **Sponsor:** Mark Smith **Department:** Mechanical and Energy Engineering

**Team Members:** 

Zachary Cole Joshua Conner James Masler Matthew McIntosh Jonathan Rogers



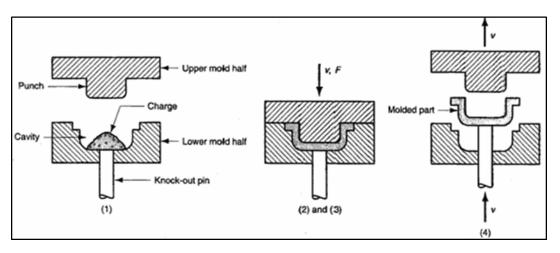
The purpose of this project is to automate an aquaponics system to produce organic food with minimum labor and maintenance. We will be building on an already proven concept of aquaponics by automating the system to automatically heat and cool itself and the surrounding green house, as well as send data to the client about the condition of the system such as temperature, pH, humidity, etc. The design for this system will use two Intermediate bulk containers (IBC's) as the fish tank and the grow bed by cutting the top ten inches of each of the totes and flipping it over to create the grow beds. The water will be pumped from the bottom of the fish

tanks to the grow beds where it will be filtered by the plants and then it will trickle back into the fish tank. This system will be monitored by Raspberry Pi and Arduino controlled sensors. The Raspberry Pi and Arduino will also control any heating or cooling of the system.

**Team Name:** Natural Fiber Boat Hull **Sponsor:** Molded Fiber Glass (MFG); MultiCam, Inc.; Hemp Solutions **Program/Department:** Mechanical and Energy Engineering

**Team Members**:

Adil Dadabhoy Troy Eakins Michael Hackett Robert Miller Alexander Nuanes Our team decided to set up future design teams for success by focusing only on the design, fabrication, and testing of the boat hull in order to give future design groups a head start on this massive undertaking. We didn't want to make a simple fiberglass hull, because the process is already proven. Here we



began to broaden our scope by deciding to incorporate natural fibers into the fiberglass matrix. Natural fiber benefits include: lower cost, light weight composites, and overall less harmful to the environment, but they absorb water and do not have quite the strength capabilities of traditional fiberglass. Through tensile, bending tests, and trial and error our team will create the ideal combination of natural and glass fibers to obtain a high strength to weight ratio.

Our team has been fortunate in that we were able to procure a sponsor in MFG molded fiberglass company in Gainesville Texas they have given us not only advice and guidance, but materials for the boat hull build. In addition, MultiCam, Inc. has also assisted us with the fabrication of our prototype by cutting our first designs with the use of a state of the art 4 axis CNC router. A company known as Hemp Solutions has been vital by suppling a large quantity of matted hemp fibers to be the bulk material of our boat.

Currently our team is in the midst of building our first scaled down model. We are excited and eager to produce a full scale build for our underclassmen to use in upcoming years at the Solar Splash Competition.



**Team Name:** Trophy Truck **Program/Department:** Mechanical and Energy Engineering

## **Team Members:**

Stephen Watts Adam Lunn Jerod Bond Glen Glass Howard Hunter

Our project involves optimizing the front suspension of an off-road racing Trophy Truck. Unlike most forms of racing, there are no design specifications other than safety rules. While the current suspension works well, it had some room for improvement. Some of the problematic areas included: clearance and durability issues, as well as corrosion. All such problems were isolated to the upper a-arms. This is what we chose to be the focal point of our project.

### Team Name: Encore Wire Cyclone Barrel Sponsor: Encore Wire Program/Department: Mechanical and Energy Engineering

#### **Team Members:**

Sarah Forester Teresa Gaitan Samantha Stodola

Encore Wire sells a product called wire cyclone barrels. These barrels contain wires of different gauges that are put together in the barrel so that the user can pull out several wires at once. This is useful for several industries (especially construction) and Encore has numerous interested buyers. However, the product does not work as well as intended. The different wires tangle around each other in a manner similar to twisted strands in rope, and the wires can knot around each other because of the possible overlap of layers. The practicality is then outweighed by the hassle. There are several different



changes in both the barrel and the production line that Encore has tried, but that hasn't brought any permanent solutions. Our group in an attempt to remedy this problem continually made quick iterations of possible solutions. We were able to do rapid prototyping by using materials and procedures that were similar in function but not in cost or durability. Eventually we found that one of the simplest solutions was the most effective.